

INSTALLATION GUIDE

BAFFLED OIL CATCH CAN KIT, PCV SIDE FITS 2020+ CHEVROLET C8 CORVETTE | SKU: MMBCC-C8-20P

TABLE OF CONTENTS

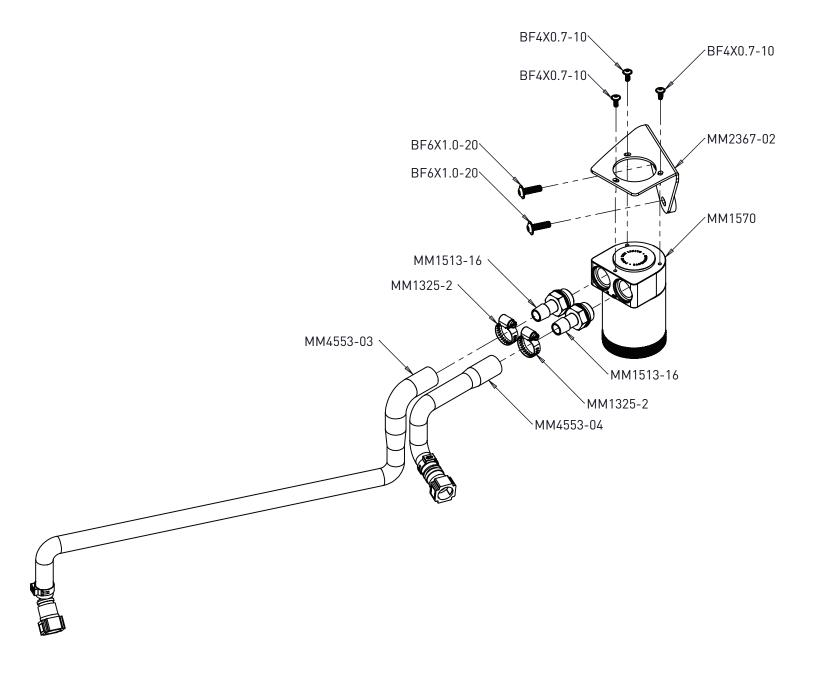
- Pg 1 RESOURCES & CONTACT INFORMATION
- Pg 2 EXPLODED DIAGRAM
- Pg 3 PARTS BREAKDOWN
 - IMPORTANT SAFETY INFORMATION TOOLS NEEDED INSTALLATION TIME INSTALLATION DIFFICULTY INSTALLATION INSTRUCTIONS
- Pg 5 DISPOSAL INSTRUCTIONS WARRANTY INFORMATION

RESOURCES & CONTACT Image: Service Hours: Mon-Fri 8:30AM-5:00PM EST Image: Service Hours: Service Hours: Mon-Fri 8:30AM-5:00PM EST Image: Service Hours: Service Hou

WWW.MISHIMOTO.COM/ENGINEERING



BAFFLED OIL CATCH CAN KIT, PCV SIDE FITS 2020+ CHEVROLET C8 CORVETTE EXPLODED DIAGRAM



2



BAFFLED OIL CATCH CAN KIT, PCV SIDE FITS 2020+ CHEVROLET C8 CORVETTE PARTS BREAKDOWN & INSTALLATION GUIDE

| PARTS BREAKDOWN | | |
|-----------------|-----------------|----------|
| PART NUMBER | DESCRIPTION | QUANTITY |
| MM1570 | CATCH CAN | 1 |
| MM2367-02 | BRACKET | 1 |
| MM4553-03 | PCV DIRTY HOSE | 1 |
| MM4553-04 | PCV CLEAN HOSE | 1 |
| MM1513-16 | FITTING | 2 |
| MM1325-2 | WORM GEAR CLAMP | 2 |
| BF4X0.7-10 | BOLT | 3 |
| BF6X1.0-20 | BOLT | 2 |

IMPORTANT SAFETY INFORMATION

- Mishimoto recommends you use safety glasses and protective gloves during the install of their products
- > Raise vehicle only on jack stands or on a vehicle lift
- > Allow vehicle to cool completely prior to attempting installation
- Do not run the engine or drive the vehicle while overheating; serious damage can occur
- > Please dispose of any liquids properly
- Mishimoto is not responsible for any vehicle damage or personal injury due to installation errors, misuse, or removal of Mishimoto products
- If you need any assistance while installing our products, reach out to our Customer Service Team at 1-877-GOMISHI

TOOLS NEEDED


2.5MM ALLEN KEY 4MM ALLEN KEY 7MM SOCKET ¼ RATCHET 22MM WRENCH

INSTALLATION TIME 30 MINUTES

INSTALLATION INSTRUCTIONS

!!! Read all important safety information prior to installing our products.

01. Disconnect the stock PCV hose from the PCV port and intake manifold port, then remove it from the vehicle. (2x quick disconnect fittings and 2x line routing clips)



02. Install MM4553-03 hose to the PCV valve port. (1x MM4553-03 hose)



CONTINUED ON FOLLOWING PAGE

3



BAFFLED OIL CATCH CAN KIT, PCV SIDE FITS 2020+ CHEVROLET C8 CORVETTE PARTS BREAKDOWN & INSTALLATION GUIDE

03. Install the MM4553-04 hose to the intake manifold port. (1x MM4553-04 hose)



04. Install the MM2367-02 bracket in the location shown above using the provided bolts. (2x BF6X1.0-20 bolts)




05. Install the MM1513-16 fittings into the MM1570 catch can. (2x MM1513-16 fittings)



06. Fasten the assembled catch can to the bracket using the provided hardware. (3x BF4x0.7-10 bolts)



07. Using the provided worm gear clamps, connect MM4553-03 and MM4553-04 to the catch can. (2x MM1325-2 worm gear clamps)



Congratulations! You have finished your installation.

*For **Disposal Instructions** and **Warranty Information** continue to the following page.



BAFFLED OIL CATCH CAN KIT, PCV SIDE FITS 2020+ CHEVROLET C8 CORVETTE DISPOSAL INSTRUCTIONS AND WARRANTY INFORMATION

DISPOSAL INSTRUCTIONS

- > Do not dispose of any product as unsorted municipal waste. Use separate collection facilities. Contact your local authority for information regarding the collection systems available.
- > Never improperly dispose of any coolant, oil, or other chemicals.

WARRANTY INFORMATION



- > All claims must be accompanied with a picture of the Mishimoto product showing the issue for which the claim is being submitted.
- Mishimoto asks that the customer inspect their purchased item for any damage immediately upon arrival.
- > Any product deemed dead on arrival (DOA) must be claimed within 14 business days of delivery. Claims outside of this time frame will not be covered under the Mishimoto Lifetime Warranty.
- > This warranty does not include payment and/or reimbursement of the cost of labor in connection with the removal of any product returned pursuant to the warranty policy or in connection with the installation of any replacement items provided under the warranty policy.
- > Mishimoto has the right to refuse a claim at any time.
- > When Mishimoto accepts a claim, Mishimoto retains full discretion to choose if it will: (i) repair or replace purchaser's original Mishimoto product; (ii) replace purchaser's original Mishimoto product with the most current available model; or (iii) provide the purchaser with a gift card redeemable on Mishimoto.com in the amount of the original purchase price of the original Mishimoto product. The provision of a replacement of a Mishimoto product is subject to availability and Mishimoto retains the right to substitute any warranty claim item with a comparable item or credit at any time.

- > If Mishimoto determines that it will provide a replacement item in connection with a claim under this warranty policy, and such item is out of stock, Mishimoto will place the customer on backorder and ship the replacement product to the purchaser once it becomes available.
- > Mishimoto is not liable for incorrect shipments in connection with a claim if a claim form is completed incorrectly, or if a model number is not included in a claim.
- > If you have a vehicle equipped with an automatic transmission, please make sure to specify this within the text box on the claim form. Mishimoto is not responsible for incorrect replacement shipments if transmission type is not indicated.



Reproductive Harm www.P65Warnings.ca.gov

This product can expose you to chemicals which are known to the state of California to cause cancer. For more information visit: www.p65warnings.ca.gov